Association Between Diagnosed ADHD and Selected Characteristics Among Children Aged 4–17 Years: **United States, 2011–2013**

Patricia N. Pastor, Ph.D.; Cynthia A. Reuben, M.A.; Catherine R. Duran, B.S.; and LaJeana D. Hawkins, M.P.H., C.H.E.S.

Key findings

• In 2011–2013, 9.5% of children aged 4-17 years were ever diagnosed with attention deficit hyperactivity disorder (ADHD). For those aged 4-5, prevalence was 2.7%, 9.5% for those aged 6-11, and 11.8% for those aged 12-17.

• Among all age groups, prevalence of ever diagnosed ADHD was more than twice as high in boys as girls.

• Among those aged 6–17, prevalence was highest among non-Hispanic white children and lowest among Hispanic children.

• Among all age groups, prevalence was higher among children with public insurance compared with children with private insurance.

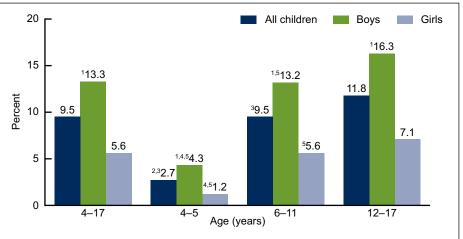
• Among children aged 4–11, prevalence was higher for children with family income less than 200% of the federal poverty threshold than for children with family income at 200% or more of the poverty threshold.

Attention deficit hyperactivity disorder (ADHD) is the most common neurobehavioral disorder diagnosed in U.S. children (1). While this disorder is most often diagnosed in children when they are in elementary school, it is increasingly being identified in preschool children (2-5). This report describes the prevalence of diagnosed ADHD among children aged 4–17 years using parent-reported data collected in a large, nationally representative health survey. Differences in the prevalence of diagnosed ADHD are examined by selected demographic and socioeconomic variables: the child's sex, race and Hispanic ethnicity, health insurance coverage, and poverty status for all children aged 4–17 and among age groups 4–5, 6–11, and 12–17.

Keywords: child mental health • behavioral disorders • National Health Interview Survey

In 2011–2013, 13.3% of boys and 5.6% of girls aged 4–17 had ever been diagnosed with ADHD.

Figure 1. Children aged 4-17 years with diagnosed ADHD, by age and sex: United States, 2011-2013



¹Significantly different from girls within the same age group (p < 0.05). ²Significantly different from all children aged 6–11 (p < 0.05).

³Significantly different from all children aged 12–17 (p < 0.05). ⁴Significantly different from children of the same sex aged 6–11 (p < 0.05).

⁵Significantly different from children of the same sex aged 12-17 (p < 0.05).

NOTES: Data are based on household interviews of a sample of the civilian noninstitutionalized U.S. population. ADHD is attention deficit hyperactivity disorder.

SOURCE: CDC/NCHS, National Health Interview Survey, 2011–2013.



U.S. DEPARTMENT OF HEALTH AND HUMAN SERVICES Centers for Disease Control and Prevention National Center for Health Statistics



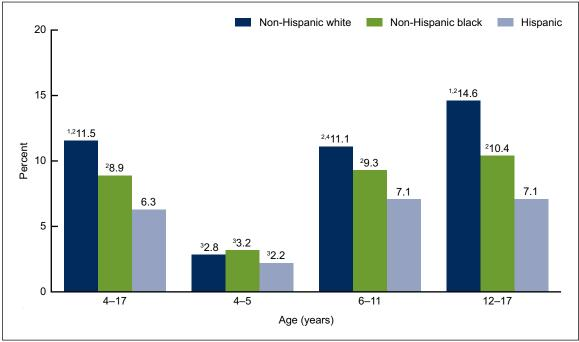
In 2011–2013, the overall prevalence of ever diagnosed ADHD in children aged 4–17 was 9.5% (Figure 1). The prevalence of diagnosed ADHD was higher among older children than younger children: 2.7% among children aged 4–5, 9.5% among children aged 6–11, and 11.8% among children aged 12–17.

Among all children aged 4–17 and within each age group, boys were more than two times as likely to have ever been diagnosed with ADHD compared with girls. Boys and girls aged 4–5 were less likely to have ever been diagnosed with ADHD compared with older boys and girls.

The prevalence of diagnosed ADHD among boys aged 6-11 was lower than the prevalence among boys aged 12-17 (13.2% compared with 16.3%). The prevalence of diagnosed ADHD among girls aged 6-11 was also lower than the prevalence among girls aged 12-17 (5.6% compared with 7.1%).

In 2011–2013, the prevalence of diagnosed ADHD among children aged 4–17 was 11.5% among non-Hispanic white children, 8.9% among non-Hispanic black children, and 6.3% among Hispanic children.

Figure 2. Children aged 4–17 years with diagnosed ADHD, by age and race and Hispanic ethnicity: United States, 2011–2013



¹Significantly different from non-Hispanic black children within the same age group (p < 0.05).

²Significantly different from Hispanic children within the same age group (p < 0.05).

³Significantly different from children aged 6–11 and 12–17 (p < 0.05).

⁴Significantly different from non-Hispanic white children aged 12–17 (p < 0.05).

NOTES: Data are based on household interviews of a sample of the civilian noninstitutionalized U.S. population. ADHD is attention deficit hyperactivity disorder. SOURCE: CDC/NCHS, National Health Interview Survey, 2011–2013.

In each racial and ethnic group, the prevalence of diagnosed ADHD among children aged 4–5 was lower than the prevalence among older children. There were no statistically significant differences in the prevalence of diagnosed ADHD among non-Hispanic white, non-Hispanic black, and Hispanic children in this age group.

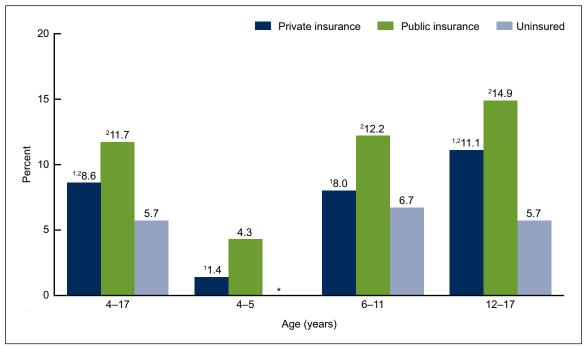
Among children aged 6–11, non-Hispanic white (11.1%) and non-Hispanic black (9.3%) children were more likely than Hispanic children (7.1%) to have ever been diagnosed with ADHD (Figure 2). The prevalence of diagnosed ADHD among non-Hispanic white and non-Hispanic black children did not differ significantly.

Among children aged 12–17, non-Hispanic white (14.6%) and non-Hispanic black (10.4%) children were more likely than Hispanic children (7.1%) to have ever been diagnosed with ADHD. In this age group, non-Hispanic white children were more likely than non-Hispanic black children to have ever been diagnosed with ADHD.

Among non-Hispanic white children, the prevalence of diagnosed ADHD was higher among those aged 12–17 than among those aged 6–11: 14.6% compared with 11.1%. However, the prevalence of diagnosed ADHD among non-Hispanic black and Hispanic children did not differ significantly between those aged 6–11 and 12–17.

In 2011–2013, the prevalence of diagnosed ADHD among children aged 4–17 was highest among children with public insurance (11.7%) and lowest among uninsured children (5.7%). Among children with private insurance, the prevalence of diagnosed ADHD was 8.6%.

Figure 3. Children aged 4–17 years with diagnosed ADHD, by age and health insurance coverage: United States, 2011–2013



* Estimate does not meet standards of reliability or precision (relative standard error is greater than 30%).

¹Significantly different from children with public insurance within the same age group (p < 0.05).

²Significantly different from uninsured children within the same age group (p < 0.05).

NOTES: Data are based on household interviews of a sample of the civilian noninstitutionalized U.S. population. ADHD is attention deficit hyperactivity disorder. SOURCE: CDC/NCHS, National Health Interview Survey, 2011–2013.

Among children in each age group, the prevalence of diagnosed ADHD was higher among children with public insurance than among children with private insurance. Among those aged 4–5, 4.3% of children with public insurance had ever been diagnosed with ADHD compared with

∎ 3 ∎

1.4% of children with private insurance (Figure 3). Among children aged 6–11, 12.2% of children with public insurance had ever been diagnosed with ADHD compared with 8.0% of children with private insurance. And among children aged 12–17, 14.9% of children with public insurance had ever been diagnosed with ADHD compared with 11.1% of children with private insurance.

Among children aged 6–11 and 12–17, the prevalence of diagnosed ADHD was lower among uninsured children than among children with public health insurance. Among those aged 6–11, 12.2% of children with public insurance had ever been diagnosed with ADHD compared with 6.7% of uninsured children. Among those aged 12–17, 14.9% of children with public insurance had ever been diagnosed with ADHD compared with 5.7% of uninsured children.

Among children aged 6–11, the prevalence of diagnosed ADHD was similar between uninsured children (6.7%) and children with private insurance (8.0%). However, among those aged 12–17, prevalence among uninsured children (5.7%) was lower than among children with private insurance (11.1%).

In 2011–2013, 10.4% of children aged 4–17 in families with incomes less than 200% of the federal poverty threshold had ever been diagnosed with ADHD compared with 8.8% of children in families with incomes at 200% or more of the poverty threshold.

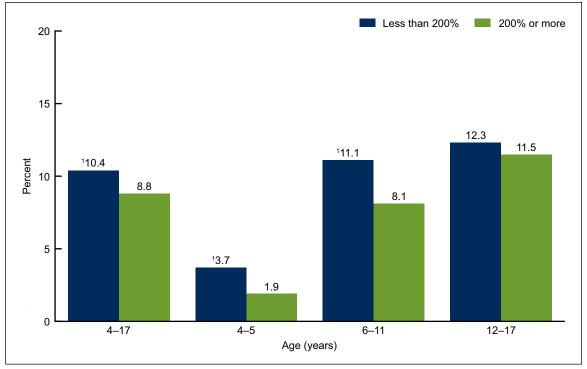


Figure 4. Children aged 4–17 years with diagnosed ADHD, by age and poverty status: United States, 2011–2013

¹Significantly different from children at 200% or more of the federal poverty level within the same age group (p < 0.05).

NOTES: Data are based on household interviews of a sample of the civilian noninstitutionalized U.S. population. Poverty status is defined by family income as a percentage of the federal poverty threshold. ADHD is attention deficit hyperactivity disorder.

SOURCE: CDC/NCHS, National Health Interview Survey, 2011-2013.

Among those aged 4–5, 3.7% of children in families with incomes less than 200% of the federal poverty threshold had ever been diagnosed with ADHD compared with 1.9% of children in families with incomes at 200% or more of the poverty threshold (Figure 4).

For those aged 6–11, 11.1% of children in families with incomes less than 200% of the federal poverty threshold had ever been diagnosed with ADHD compared with 8.1% of children in families with incomes at 200% or more of the poverty threshold.

Among children aged 12–17, there was no statistically significant difference in the prevalence of diagnosed ADHD by federal poverty status: 12.3% among those in families with incomes less than 200% of the poverty threshold and 11.5% among those in families with incomes at 200% or more of the poverty threshold.

Summary

In 2011–2013, 9.5% of U.S. children aged 4–17 had ever been diagnosed with ADHD. This report adds to existing research by examining the relationship between selected demographic and socioeconomic characteristics and diagnosed ADHD for all children aged 4–17 and children in three age groups: 4–5, 6–11, and 12–17. In all three age groups, the prevalence of diagnosed ADHD for boys was greater than the prevalence reported for girls. In contrast, the prevalence of diagnosed ADHD by race and Hispanic ethnicity indicates that differences among these groups varied depending on a child's age group. Among children aged 4–5, there were no significant racial and ethnic differences in the prevalence of diagnosed ADHD. But among children aged 6–11, the prevalence of diagnosed ADHD was significantly higher among non-Hispanic white children compared with Hispanic children. And among children aged 12–17, prevalence was significantly higher among non-Hispanic white children compared with both non-Hispanic black and Hispanic children.

The scope of this report is limited because the data only describe differences in the prevalence of ever diagnosed ADHD and do not indicate variations in the prevalence of undiagnosed ADHD. A previous study that included parent reports of ADHD symptoms as well as previous diagnoses estimated that slightly less than one-half of children meeting the DSM-IV ADHD criteria had been diagnosed by a health care professional (5). Also, the higher prevalence among older children reflects the longer exposure of older children to the possibility of ever being diagnosed with ADHD.

Another limitation of this study was the use of parent reports to estimate the prevalence of diagnosed ADHD. British and U.S. research, however, has shown parent reports to be valid and reliable when compared with service records (6,7). Data from the National Health Interview Survey (NHIS) provide consistently collected information about diagnosed ADHD that can be used to describe important demographic and socioeconomic differences in this frequently diagnosed health condition among children. In view of the economic and social costs associated with ADHD and the potential benefits of treatment, the continued surveillance of diagnosed ADHD is warranted (8).

Definitions

<u>Diagnosed attention deficit hyperactivity disorder (ADHD)</u>: Respondents were asked, "Has a doctor or health professional ever told you that [sample child] had attention deficit hyperactivity disorder (ADHD) or attention deficit disorder (ADD)?" The condition of diagnosed ADHD does not include children with the symptoms of ADHD who have not received a diagnosis of ADHD from a doctor or health professional.

<u>Health insurance</u>: Respondents were asked about the sample child's health insurance coverage at the time of the interview. Respondents reported whether the child was covered by private health insurance (obtained through the employer or workplace, purchased directly, or purchased through a local or community program); Medicare; Medicaid; Children's Health Insurance Program (CHIP); Indian Health Service (IHS); military insurance (including TRICARE); a state-sponsored health plan; another government program; or any single-service plan. This information was used to form three mutually exclusive categories: children with private health insurance, which includes children with TRICARE or other military coverage (some children with private health insurance coverage may also have public health insurance like Medicare); children with only public health insurance, which primarily includes children with Medicaid or CHIP; and children who are uninsured. Children who only had IHS or a single-service plan were considered to be uninsured.

<u>Poverty status</u>: Family income as a percentage of the federal poverty threshold. The federal poverty threshold is based on a set of income thresholds that vary by family size and composition (the number of children in the family, and, for families with two or fewer adults, the age of the adults in the family). The income thresholds are updated annually by the U.S. Census Bureau to reflect changes in the Consumer Price Index for all urban consumers (9). Both reported and imputed income are used to calculate poverty status (10).

<u>Race and Hispanic ethnicity</u>: The revised 1997 Office of Management and Budget standards for race were used for the classification of race and Hispanic ethnicity. A person's race is described by one or more of five racial groups: white, black or African American, American Indian or Alaska Native, Asian, and Native Hawaiian or Other Pacific Islander. Data on race and Hispanic ethnicity are collected separately but combined for reporting. Not shown separately are data for American Indian or Alaska Native, Asian, Native, Asian, Native Hawaiian or Other Pacific Islander, and persons of two or more races. Persons of Hispanic origin may be of any race.

Data source and methods

This analysis used data from the 2011–2013 NHIS. Interviewers from the U.S. Census Bureau collect NHIS data continuously throughout the year for the Centers for Disease Control and Prevention's National Center for Health Statistics. NHIS includes questions about the health and health care of the civilian noninstitutionalized U.S. population. Interviews are conducted in respondents' homes. In some instances, follow ups to complete interviews may be conducted over the telephone. Questions for this analysis are from the household composition section and the Family Core and Sample Child components of the 2011–2013 NHIS. A sample child is randomly selected from each family in NHIS, and information about the sample child is obtained from an adult residing in the household who is knowledgeable about the child's health. From 2011 through 2013, information on the sample child was collected for 29,968 children aged 4–17. For

more information about NHIS, visit http://www.cdc.gov/nchs/nhis.htm.

NHIS is designed to yield a nationally representative sample, and this analysis uses weights to produce nationally representative estimates. Data weighting procedures are described in more detail elsewhere (11). Point estimates and estimates of corresponding variances for this analysis were calculated using the SUDAAN software package (12) to account for the complex sample design of the survey. The Taylor series linearization method was chosen for variance estimation. Estimates shown in this report that do not meet the current NHIS standard of statistical reliability (relative standard error less than or equal to 30%) are indicated by an asterisk (*). Differences between percentages were evaluated using two-sided significance tests at the 0.05 level.

About the authors

Patricia N. Pastor, Cynthia A. Reuben, Catherine R. Duran, and LaJeana D. Hawkins are with CDC's National Center for Health Statistics, Office of Analysis and Epidemiology.

References

1. Subcommittee on Attention-Deficit/Hyperactivity Disorder, Steering Committee on Quality Improvement and Management, Wolraich M, Brown L, Brown RT, DuPaul G, et al. ADHD: Clinical practice guideline for the diagnosis, evaluation, and treatment of attention-deficit/ hyperactivity disorder in children and adolescents. Pediatrics 128(5):1007–1022. 2011.

2. Perou R, Bitsko RH, Blumberg SJ, Pastor P, Ghandour RM, Gfroerer JC, et al. Mental health surveillance among children—United States, 2005–2011. MMWR Surveill Summ 62(Suppl 2):1–35. 2013.

3. Child Trends Data Bank. ADHD: Indicators on children and youth. 2014. Available from: http://www.childtrends.org/wp-content/uploads/2012/07/76_ADHD.pdf.

4. Visser SN, Danielson ML, Bitsko RH, Holbrook JR, Kogan MD, Ghandour RM, et al. Trends in the parent-report of health care provider-diagnosed and medicated attention-deficit/ hyperactivity disorder: United States, 2003–2011. J Am Acad Child Adolesc Psychiatry 53(1): 34–46. 2014.

5. Froehlich TE, Lanphear BP, Epstein JN, Barbaresi WJ, Katusic SK, Kahn RS. Prevalence, recognition, and treatment of attention-deficit/hyperactivity disorder in a national sample of US children. Arch Pediatr Adolesc Med 161(9):857–64. 2007.

6. Ford T, Hamilton H, Dosani S, Burke L, Goodman R. The children's services interview: validity and reliability. Soc Psychiatry Psychiatr Epidemiol 42(1):36–49. 2007.

7. Visser SN, Danielson ML, Bitsko RH, Perou R, Blumberg SJ. Convergent validity of parent-reported attention-deficit/hyperactivity disorder diagnosis: A cross-study comparison. JAMA Pediatr 167(7):674–5. 2013.

8. Doshi JA, Hodgkins P, Kahle J, Sikirica V, Cangelosi MJ, Setyawan J, et al. Economic impact of childhood and adult attention-deficit/hyperactivity disorder in the United States. J Am Acad Child Adolesc Psychiatry 51(10):990–1002. 2012.

U.S. DEPARTMENT OF HEALTH & HUMAN SERVICES

Centers for Disease Control and Prevention National Center for Health Statistics 3311 Toledo Road, Room 5419 Hyattsville, MD 20782–2064

OFFICIAL BUSINESS PENALTY FOR PRIVATE USE, \$300

For more NCHS Data Briefs, visit: http://www.cdc.gov/nchs/products/databriefs.htm.



FIRST CLASS MAIL POSTAGE & FEES PAID CDC/NCHS PERMIT NO. G-284

NCHS Data Brief ■ No. 201 ■ May 2015

9. U.S. Census Bureau. How the Census Bureau measures poverty. Available from: http://www.census.gov/hhes/www/poverty/about/overview/ measure.html.

10. Schenker N, Raghunathan TE, Chiu PL, Makuc DM, Zhang G, Cohen AJ. Multiple imputation of missing income data in the National Health Interview Survey. J Am Stat Assoc 101(475):924–33. 2006.

11. Parsons VL, Moriarity C, Jonas K, et al. Design and estimation for the National Health Interview Survey, 2006–2015. National Center for Health Statistics. Vital Health Stat 2(165). 2014.

12. RTI International. SUDAAN (Release 11.0) [computer software]. 2012.

Suggested citation

Pastor PN, Reuben CA, Duran CR, Hawkins LD. Association between diagnosed ADHD and selected characteristics among children aged 4–17 years: United States, 2011–2013. NCHS data brief, no 201. Hyattsville, MD: National Center for Health Statistics. 2015.

Copyright information

All material appearing in this report is in the public domain and may be reproduced or copied without permission; citation as to source, however, is appreciated.

National Center for Health Statistics

Charles J. Rothwell, M.S., M.B.A., *Director* Nathaniel Schenker, Ph.D., *Deputy Director* Jennifer H. Madans, Ph.D., *Associate Director for Science*

Office of Analysis and Epidemiology

Irma E. Arispe, Ph.D., Director

For e-mail updates on NCHS publication releases, subscribe online at: http://www.cdc.gov/nchs/govdelivery.htm.

For questions or general information about NCHS: Tel: 1–800–CDC–INFO (1–800–232–4636) TTY: 1–888–232–6348 Internet: http://www.cdc.gov/nchs Online request form: http://www.cdc.gov/info

ISSN 1941–4927 Print ed. ISSN 1941–4935 Online ed. DHHS Publication No. 2015–1209 CS256268